**Global Batteries** & Appliances













Pet, Home & Garden











Hardware & Home Improvement



Kwikset BALDWIN

WEISER



Pfister.



Global **Auto Care** 







Presentation to

### Ohio Investors

May 24, 2016

Dave Prichard

Vice President, Investor Relations

### Forward-Looking Statements

Certain matters discussed in this presentation, with the exception of historical matters, may be forward-looking statements within the meaning of the Private Securities Litigation Reform Act of 1995. All statements, other than statements of historical facts, regarding our business strategy, future operations, financial condition, estimated revenues, projected costs, projected synergies, prospects, plans and objectives of management, as well as information concerning expected actions of third parties, are forward-looking statements. These statements are subject to a number of risks and uncertainties that could cause results to differ materially from those anticipated as of the date of this presentation. Important factors that could cause our actual results to differ materially from those expressed or implied herein include, without limitation: our ability to manage and otherwise comply with our covenants with respect to our significant outstanding indebtedness or maintain our credit ratings; changes and developments in external competitive market factors, such as introduction of new product features or technological developments; development of new competitors or competitive brands or competitive promotional activity or spending or industry consolidation; the cost and effect of unanticipated legal, tax or regulatory proceedings or new accounting policies, laws or regulations (including environmental, public health and consumer protection regulations); seasonality of our products and changes in consumer demand for the various types of products we offer resulting in the loss of, or a significant reduction in, sales to significant retail customers; our ability to develop and successfully introduce new products, protect our intellectual property and avoid infringing the intellectual property of third parties; public perception regarding the safety of our products, including the potential for environmental liabilities, product liability claims, litigation and other claims; unfavorable developments in the global credit markets; the impact of overall economic conditions, terrorist attacks, acts of war or other unrest in international markets on consumer spending; fluctuations in commodities prices, supply shortages, the costs or availability of raw materials or terms and conditions available from suppliers; changes in the general economic conditions in countries and regions where we do business, such as stock market prices, interest rates, currency exchange rates, inflation and consumer spending; our ability to successfully implement manufacturing, distribution and other cost efficiencies and to continue to benefit from our cost-cutting initiatives; the impact of expenses resulting from the implementation of new business strategies, divestitures or restructuring activities; our ability to integrate, and to realize synergies from, the combined businesses of Spectrum Brands, Inc. and Russell Hobbs, Inc.; our ability to identify, develop and retain key employees; unfavorable weather conditions or climate change and various other risks and uncertainties, including those discussed herein and those set forth in our filings with the Securities and Exchange Commission ("SEC").

We also caution the reader that undue reliance should not be placed on any forward-looking statements, which speak only as of the date of this presentation. We undertake no duty or responsibility to update any of these forward-looking statements to reflect events or circumstances after the date of this presentation or to reflect actual outcomes. Additional factors that may affect future results and conditions are described in our filings with the SEC, which are available at the SEC's web site at <a href="www.sec.gov">www.sec.gov</a> or at Spectrum Brands' website at <a href="www.spectrumbrands.com">www.spectrumbrands.com</a>. The information contained in this presentation is summary information that is intended to be considered in the context of our SEC filings, and other public announcements that we may make, by press release or otherwise, from time to time. In addition, information related to past performance, while helpful as an evaluative tool, is not necessarily indicative of future results, the achievement of which cannot be assured. You should not view our past performance, or information about the market, as indicative of our future results. Further, performance information respecting investment returns on portfolio transactions is not directly equivalent to returns on an investment in our common stock.



### Reconciliation of Non-GAAP Financial Measurements

Management believes that certain non-GAAP financial measures may be useful in certain instances to provide additional meaningful comparisons between current results and results in prior operating periods. Excluding the impact of current exchange rate fluctuations may provide additional meaningful reflection of underlying business trends. In addition, within this presentation, including the tables that follow, reference is made to adjusted earnings before interest, taxes, depreciation and amortization (EBITDA), free cash flow and adjusted gross profit.

Adjusted EBITDA is a metric used by management and frequently used by the financial community which provides insight into an organization's operating trends and facilitates comparisons between peer companies, because interest, taxes, depreciation and amortization can differ greatly between organizations as a result of differing capital structures and tax strategies. Adjusted EBITDA can also be a useful measure of a company's ability to service debt and is one of the measures used for determining the Company's debt covenant compliance. Adjusted EBITDA excludes certain items that are unusual in nature or not comparable from period to period.

In addition, the Spectrum Brands' management uses adjusted gross profit as one means of analyzing the Spectrum Brands' current and future financial performance and identifying trends in its financial condition and results of operations. Management believes that adjusted gross profit is a useful measure for providing further insight into Spectrum Brands' operating performance because it eliminates the effects of certain items that are not comparable from one period to the next.

Also, management believes that free cash flow is useful to both management and investors in their analysis of Spectrum Brands' ability to service and repay its debt and meet its working capital requirements. Free cash flow should not be considered in isolation or as a substitute for pretax income (loss), net income (loss), cash provided by (used in) operating activities or other statement of operations or cash flow statement data prepared in accordance with GAAP or as a measure of profitability or liquidity. In addition, the calculation of free cash flow does not reflect cash used to service debt and therefore, does not reflect funds available for investment or discretionary uses.

Spectrum Brands provides this information to investors to assist in comparisons of past, present and future operating results and to assist in highlighting the results of on-going operations. While Spectrum Brands' management believes that non-GAAP measurements are useful supplemental information, such adjusted results are not intended to replace the Spectrum Brands' GAAP financial results and should be read in conjunction with those GAAP results.

All GAAP reconciliations are available at www.spectrumbrands.com



### **Spectrum Brands Overview**

A global consumer products company with annualized sales of over \$5 billion, offering an expanding portfolio focused on:

- non-discretionary consumer products used in households daily
- market-leading brands in categories with barriers to entry
- delivering superior value to customers and consumers

































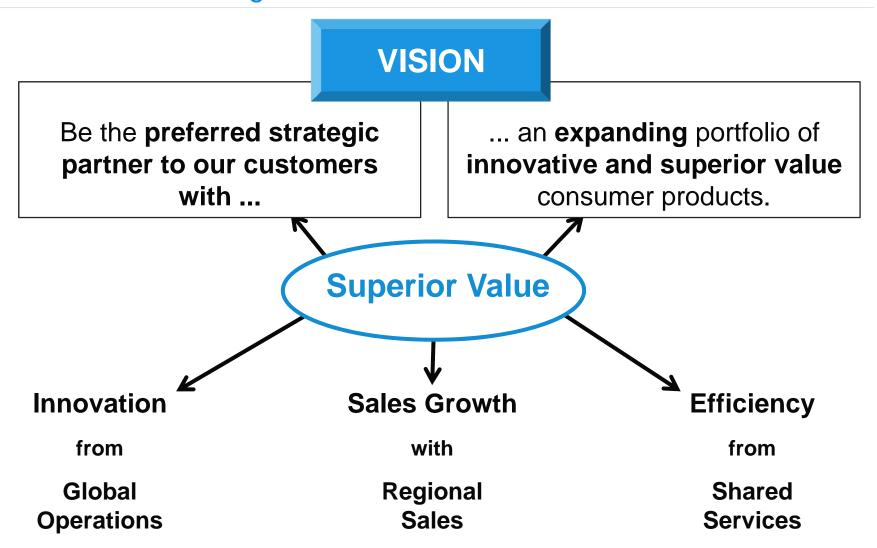


### Leading Market Share and Strong, Attractive Brands

Category	Estimated Market Position (as of December 2015)	Selected Key Brands			
Auto Care Products	#1 (North America appearance) #1 (North America refrigerants) #2 (North America fuel & oil additives)	ARMORALI SIP PRO			
Consumer batteries  Portable lighting	#3 (North America) #2 (Europe) #1 (Latin America)	RAY©VAC W VARTA			
	#2 (North America, Europe, Latin America)				
Electrical shaving and grooming	#3 (North America, Europe)	REMINGTON			
Electrical personal care products	#3 (North America, Europe)	INDIVIDION			
Kitchen & home products	#1 (U.S. toaster ovens, toasters, grills) #1 (U.S. hand-held irons) #1 (U.K. kitchen/home products)	Russell Hobbs BLACK+DECKER FARBERWARE GEORGE FOREMAN			
Pet supplies	#2 (Global pet care supplies) #1 (Global aquatics) #1 (U.S. rawhide)	NATURES Digest-cere LAMS :: MIRACLE DIGEST-CERE LAMB :: MI			
Home & garden control products	#1 (U.S. pest control)	REPEL HOT Garden Spectracide SHOT			
Residential/commercial locksets	#1 (U.S. residential locksets) #1 (Canada residential locksets) #1 (U.S. luxury locksets)	Tell WEISER BALDWIN Kwikset			
Builders hardware	#1 (U.S. builders hardware) #2 (Mexico hardware)	CFANAL National BALDWIN			
Plumbing & accessories	#3 in U.S. retail channel	Pfister			



## Spectrum Brands Vision Platform For Lasting Customer & Consumer Relations





### **Spectrum Brands Highlights**

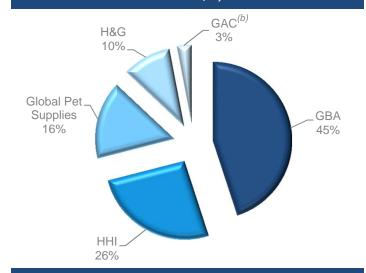
- FY15 net sales of \$4,690 million and adjusted EBITDA of \$801 million
- Top 3 global market positions in most product categories
- Global footprint with presence on 6 continents and products sold in approximately 160 countries
- Strong relationships with major retailers globally
- Experienced and proven management team
- FY15 acquisitions added \$400 million of sales<sup>(a)</sup>

### The Spectrum Value Model drives adjusted EBITDA growth.

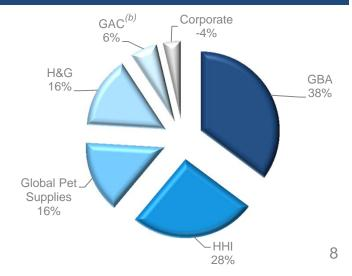


- Acquisitions are Tell Manufacturing, IAMS/Eukanuba European pet food, Salix Animal Health and Global Auto Care (GAC).
- (b) Reflects results from acquisition date of May 21, 2015 through September 30, 2015.

### FY15 Net Sales - \$4,690 million



### FY15 Adjusted EBITDA - \$801 million



### Strong Financial Performance Despite a Challenged Consumer





### **Adjusted EBITDA / Margin Performance**



Spectrum Brands has generated robust sales and adjusted EBITDA growth both organically and through acquisitions.

<sup>(</sup>c) Reflects results for GAC from acquisition date of May 21, 2015 through September 30, 2015.



<sup>(</sup>a) Reflects pro forma as if Russell Hobbs merger completed at beginning of respective period.

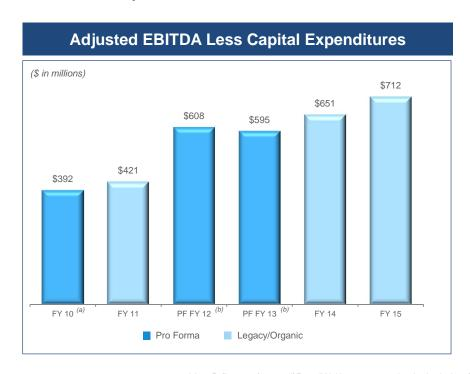
<sup>(</sup>b) Reflects pro forma as if HHI acquired at beginning of respective period.

The pre-acquisition earnings and capital expenditures of HHI do not include the TLM Taiwan business as stand alone financial data is not available for the periods presented.

The TLM Taiwan business is not deemed material to the Company's operating results.

### Solid Cash Flow and Total Shareholder Return Generation

- FY16 free cash flow is expected to be between \$505-\$515 million, or approximately \$8.50 per share
- FY15 adjusted free cash flow was \$454 million, or nearly \$8 per share
- FY14 free cash flow was \$359 million, or \$6.75 per share
- FY13 adjusted free cash flow was \$254 million, or approximately \$5 per share







<sup>(</sup>a) Reflects pro forma as if Russell Hobbs merger completed at beginning of respective period.

b) Reflects pro forma as if HHI acquired at beginning of respective period. The pre-acquisition earnings and capital expenditures of HHI do not include the TLM Taiwan business as stand alone financial data is not available for the periods presented. The TLM Taiwan business is not deemed material to the Company's operating results.

Share price plus reinvested dividends.

<sup>(</sup>d) Prices as at March 31st, 2016 – end of FY16 Q2.



### **Our Mission**

Build Spectrum Brands into a large cap stock with superior shareholder returns

through above market organic growth

with unwaivering focus on building sustainable free cash flow

and further acquisitions

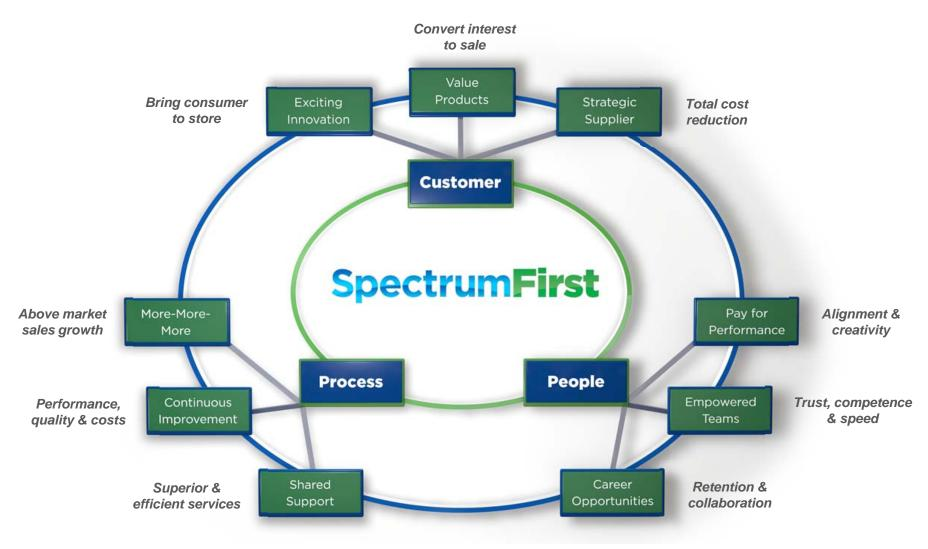








## Spectrum First 3x3 Growth Accelerators Evolution of Value Model to Advance to the Top Tier





### **Key New Products**

Global Batteries & Appliances

Pet, Home & Garden

Hardware & Home Improvement

**Global Auto Care** 













## Supporting Long-term Growth Through Synergistic Bolt-on Acquisitions

### **KEY ACQUISITION PRIORITIES**

**Global Pet Supplies** 

**Home & Garden** 

Hardware & Home Improvement

**Global Auto Care** 








Digest-eese





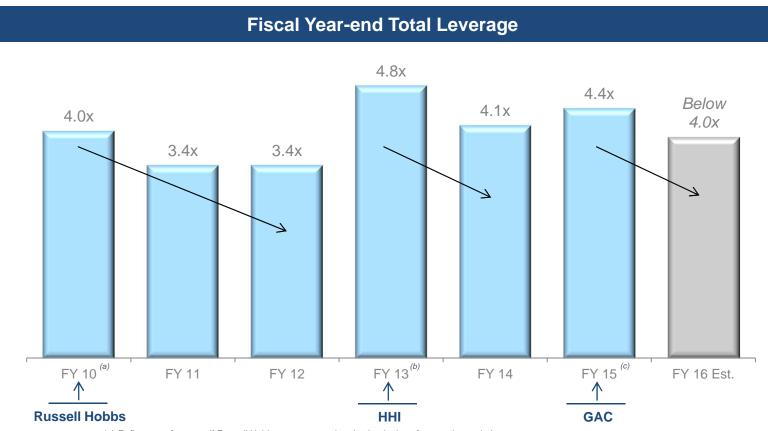


Spectrum Brands continually evaluates synergistic, bolt-on acquisitions to expand its product lines, extend market penetration and grow its geographic footprint.



### Successful Track Record of Acquisition Integration/Delevering

- Strong free cash flow used to manage capital structure and drive value
- Proven integrator Russell Hobbs, HHI, FURminator, Black Flag/TAT, Tong Lung, Liquid Fence, Tell, Salix, IAMS/Eukanuba, Global Auto Care





<sup>(</sup>a) Reflects pro forma as if Russell Hobbs merger completed at beginning of respective period.

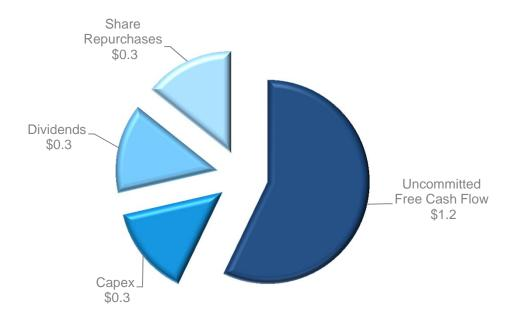
<sup>(</sup>b) Reflects pro forma as if HHI acquired at the beginning of respective period.

<sup>(</sup>c) Reflects pro forma as if GAC acquired at the beginning of respective period.

### Strong Future Cash Flow and Value Creation Flexibility

### **2016-2018 Operating Cash Flow = ~\$2.1 Billion**

(\$ in billions)



### **Uncommitted Cash Optionality**

- Pay down debt
- Acquisitions
- Share repurchases
- Further increase dividends



**Global Batteries** & Appliances













Pet, Home & Garden









Hardware & Home Improvement



Kwikset BALDWIN

WEISER



Pfister.



Global Auto Care





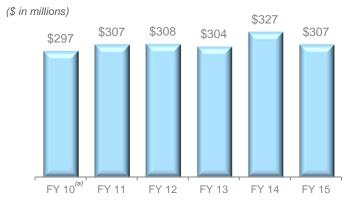




### Global Batteries & Appliances Overview

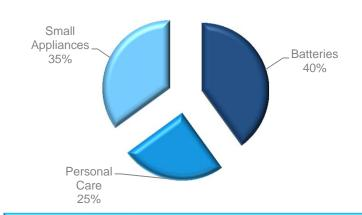
- Value brands appeal to consumers
- Capitalizing on platform with innovation and a stream of new product launches
- Strong adjusted EBITDA performance despite soft economy and volatile FX (FY15 constant currency EBITDA \$374)

### **Adjusted EBITDA Performance**

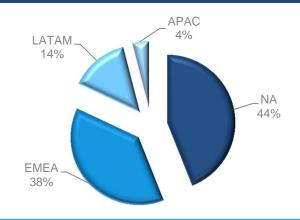


(a) Reflects pro forma as if Russell Hobbs merger completed at beginning of respective period.

### **Net Sales by Segment (FY15)**



### Global Net Sales by Geography (FY15)



FY15 Net Sales \$2,092M; Adj. EBITDA \$307M



**Global Batteries** & Appliances



GEORGE FOREMAN Russell Hobbs





Pet, Home & Garden













Hardware & Home Improvement

Kwikset BALDWIN

WEISER

STANLEY

Pfister.

Global Auto Care









### Global Pet Supplies Overview


- Global market leader in aquatics category with a broad and innovative product line led by the Tetra brand
- Strong new product pipeline in FY16 in both aquatics and companion animal categories
- IAMS/Eukanuba European pet food and Salix dog treat acquisitions completed in FY15

### Adjusted EBITDA Performance

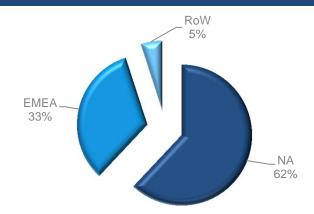


(b) Reflects pro forma as if Russell Hobbs merger completed at beginning of respective period.

### **Net Sales by Segment (FY15)**



### **Global Net Sales by Geography (FY15)**



FY15 Net Sales \$758M<sup>(a)</sup>; Adj. EBITDA \$125M<sup>(a)</sup>

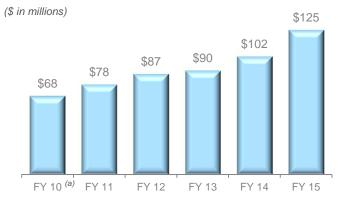


### Home & Garden Overview

- Another record year in FY15
- High barriers to entry
- Strong new product pipeline
- Operational excellence

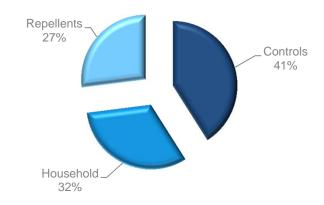
# Liquid & Aerosol Manufacturing Spectrum Value Model Regulated Environments Drivers of Success Big-Box Retailers In Store Service

### **Adjusted EBITDA Performance**



(a) Reflects pro forma as if Russell Hobbs merger completed at beginning of respective period.

### **Net Sales by Segment (FY15)**

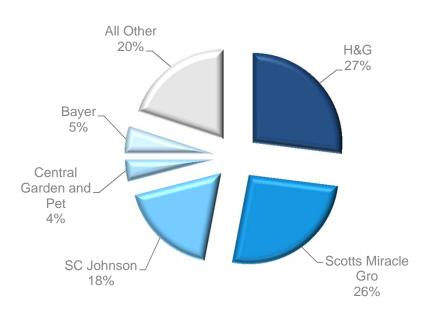


FY15 Net Sales \$474M; Adj. EBITDA \$125M



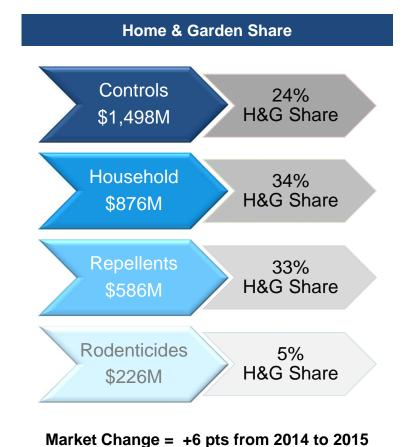
## Home & Garden Share Leadership in the Industry U.S. Retail Home & Garden Pest Control Market

#### **Vendor Market Share Estimate**



H&G Change = +1 pt from 2014 to 2015

Source: Home & Garden Management Estimates



Source: Home & Garden Management Estimates

### \$3.2 Billion Retail Category (2015 Estimate)



**Global Batteries** & Appliances



BLACK+DECKER REMINGTON

Pet, Home & Garden



Hardware & Home Improvement Kwikset BALDWIN

WEISER



Pfister.



Global Auto Care





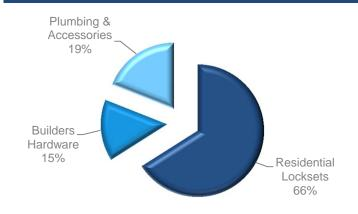




### Hardware & Home Improvement Overview

- 13 consecutive quarters of YOY net sales and adjusted EBITDA increases since December 17, 2012 acquisition
- Leading provider of residential locksets, builders hardware and plumbing and accessories
- Diversified product portfolio with well-recognized brands characterized by outstanding new product innovation and execution
- Large installed base about 936 million locks / 67 million households
- Long-standing and highly collaborative relationships with customers across all channels

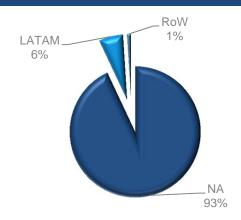
### **Net Sales by Segment (FY15)**



### **Adjusted EBITDA Performance**



### Global Net Sales by Geography (FY15)



FY15 Net Sales \$1,206M; Adj. EBITDA \$226M



**Global Batteries** & Appliances







Pet, Home & Garden



Hardware & Home Improvement

Kwikset BALDWIN

WEISER

STANLEY

Pfister.

Global **Auto Care** 









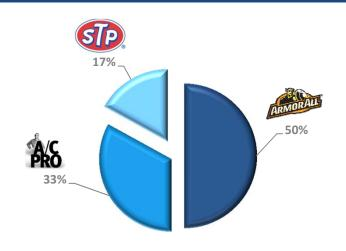




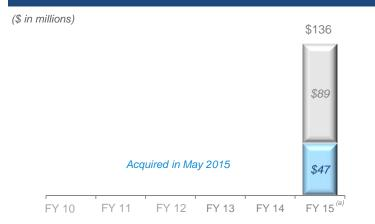
### Global Auto Care

- Market-leading auto care brands, including Armor All, STP and A/C PRO
- Armor All and STP enjoy 32% and 19% unaided brand awareness while A/C PRO holds 73% market share in the North America DIY refrigerant category
- History of innovation and industry leadership
- Unmatched shelf space in auto retailers

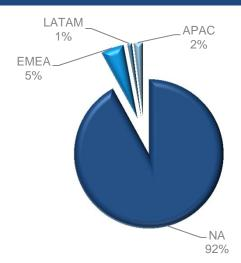
### **Net Sales by Brand / Category (FY15)**



### **Adjusted EBITDA Performance**



### **Global Net Sales by Geography (FY15)**



### Fiscal 2016 Outlook

- Planning for 7th consecutive year of record performance
- Reported sales growth in the high-single digit range
- Continued cost improvement discipline
- FX headwinds
- Free cash flow is projected to be between \$505-\$515 million

Focus remains on growing adjusted EBITDA and maximizing sustainable free cash flow



**Global Batteries** & Appliances













Pet, Home & Garden











Hardware & Home Improvement





WEISER







Global **Auto Care** 







NYSE: SPB

www.spectrumbrands.com

investorrelations@spectrumbrands.com

david.prichard@spectrumbrands.com

**Global Batteries** & Appliances













Pet, Home & Garden









Hardware & Home Improvement



WEISER



Pfister.



Global **Auto Care** 

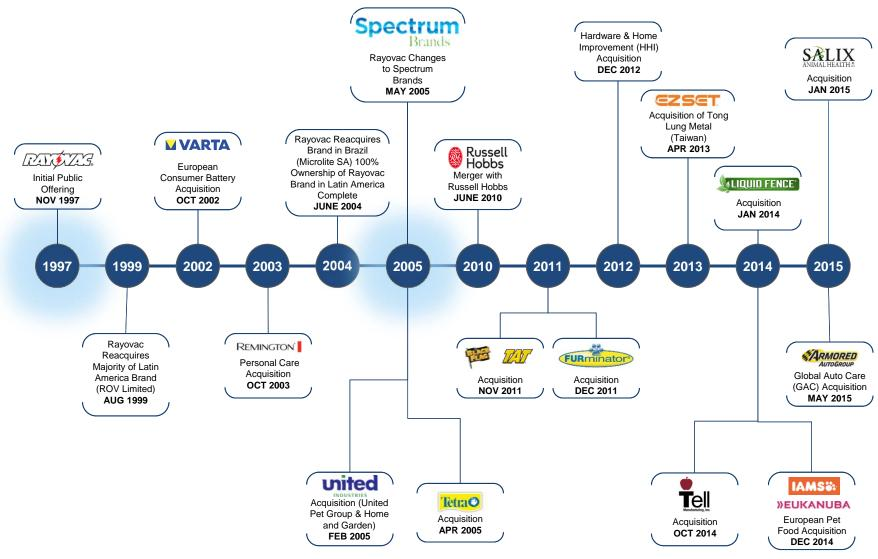






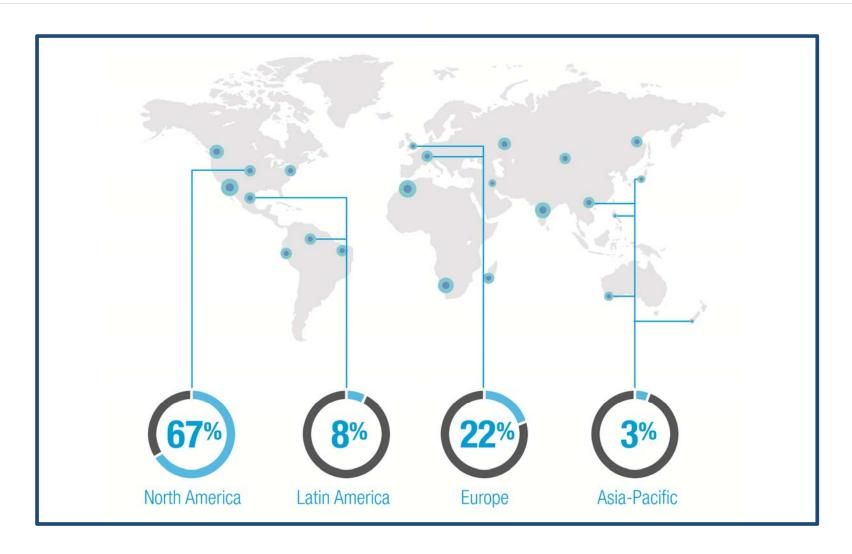
**Appendix** 

### Long and Successful History of Acquisitions





### FY15 Net Sales by Geographic Region

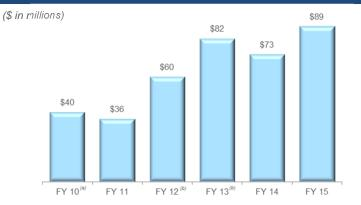




### **Financial Snapshot**



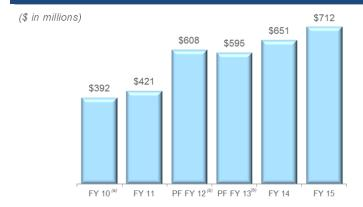
### **Capital expenditures**



### **Adjusted EBITDA**



### Adjusted EBITDA less capital expenditures



Proven track record of top-line growth and improving profitability.



<sup>(</sup>a) Reflects pro forma as if Russell Hobbs merger completed at beginning of respective period.

<sup>(</sup>b) Reflects pro forma as if HHI acquired at beginning of respective period. The pre-acquisition earnings and capital expenditures of HHI do not include the TLM Taiwan business as stand alone financial data is not available for the periods presented. The TLM Taiwan business is not deemed material to the Company's operating results.

<sup>(</sup>c) Reflects results for GAC from acquisition date of May 21, 2015 through September 30, 2015.

### Reconciliation of Adjusted EBITDA

	9/30 FY2010	9/30 FY2011	9/30 FY2012	PF9/30 FY2012	PF9/30 FY2013	9/30 FY2014	9/30 FY2015
Net income (loss)	(\$190)	(\$75)	\$49	\$49	(\$55)	\$215	\$149
Income tax expense	63	92	60	60	27	59	44
Interest expense	277	208	192	192	376	202	272
Depreciation and amortization	118	135	134	134	184	204	218
Unadjusted EBITDA	\$268	\$360	\$435	\$435	\$532	\$680	\$683
Adjustments to EBITDA							
Pre-acquisition earnings	66	-	-	183	30	-	-
Restructuring and related charges	24	29	20	20	34	23	29
Acquisition and integration related charges	39	37	31	31	48	20	59
Reorganization items	3	-	-	-	-	-	-
Loss from discontinued operations	3	-	-	-	=	-	-
Intangible asset impairment	-	32	-	-	-	-	-
Accelerated depreciation and amortization	(3)	(\$1)	-	-	-	-	-
Fresh-start inventory fair value adjustment	34	-	-	-	=	-	-
Purchase accounting inventory fair value adjustr	3	-	-	-	31	-	22
Venezuelan devaluation	-	-	-	-	2	-	2
Brazilian IPI credit/other	(5)	-	-	-	-	-	-
Other	-	-	-	-	-	1	6
EBITDA - Adjusted	\$432	\$457	\$486	\$669	\$677	\$724	\$801



### Reconciliation of Adjusted EBITDA by Segment

	FY 2015						
	Global Batteries & Appliances	Global Pet Supplies	Home & Garden Business	Hardware & Home Improvement	Global AutoCare	Corporate / Unallocated Items <sup>(1)</sup>	Consolidated Spectrum
(\$ in millions)							
Net Income (Loss), as adjusted	\$220	\$60	\$108	\$166	\$18	(\$423)	\$149
Interest expense	-	-	-	-	-	272	272
Income tax expense	-	-	-	-	-	44	44
Depreciation and amortization (2)	71	40	13	39	7	48	218
EBITDA	\$291	\$100	\$121	\$205	\$25	(\$59)	\$683
Restructuring and related charges	9	9	1	10	-	-	29
Acquisition and integration related charges	5	14	2	9	4	25	59
Purchase accounting for value adjustment	-	2		1	19	-	22
Venezuela devaluation	2	-	-	-	-	-	2
Other (3)	-	-	-	-	-	6	6
Adjusted EBITDA	\$307	\$125	\$124	\$225	\$48	(\$28)	\$801

<sup>(</sup>a) (1) (b) (2) It is the Company's policy to record income tax expense and interest expense on a consolidated basis. Accordingly, such amounts are not reflected in the operating results of the operating segments.



Included within depreciation and amortization is amortization of unearned restricted stock compensation.

Included in other are costs associated with onboarding for a key executive.

**Global Batteries** & Appliances

Pet. Home & Garden

Hardware & Home Improvement

Global **Auto Care** 



















































































































